C5/160/2



Internal Corners 160.2300



External Corners 160.2310



External Corner - Covers Only 160.2320



Flat T Intersection Data left 160.2500



Flat T Intersection Data right 160.2510



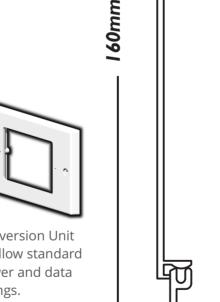
Flat Bend 160.2400



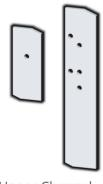
Data Internal

Joining Pieces

Rivet or screw fix



Conversion Unit to allow standard power and data fittings.



Flat Bend

160.2410

Data External

Upper Channel Power Fixing Plates 38.0040 Lower Data 84.0040

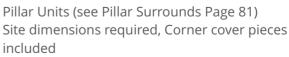




45 Degree End Caps Left Ending - 160.2600 Right Ending - 160.2610



90 Degree End Cap Right and Left Ending. Rivet or screw fix to profiles. 160.2620



- 43mm -

Two Sides - 160.2620 Three Sides - 160.2630

Four Sides - 160.2640. Fabricated in two parts includes Joiners and provision for dropper feeds.

